
Artisan



ARTP-PB

BUILT-IN POWER BURNER UNIT



PROJECT TITLE: ARTP-PB PART MANUAL

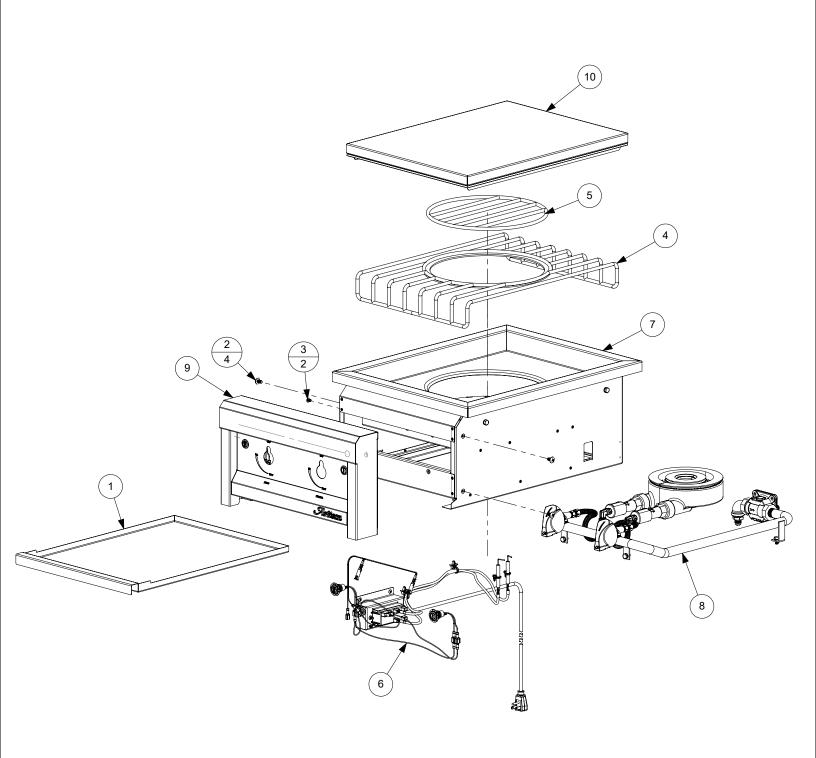
Artisan Power burner Cooking system

DRAWING NO.:

500-0266 M1

SHEET 2 OF 2

BILL OF MATERIAL			
NO.	PART#	DESCRIPTION	QTY
1	115-0015	ARTP-PB-DRIP TRAY - DRIP TRAY	1
2	200-0057	SCRW 1/4-20 X 1/2" - TRUSS HEAD PHILIPS	4
3	200-0082	10-32 X 1/4 - PAN HEAD - PHILIPS SCREW	2
4	290-0589	ARTP-PB - MAIN GRATE - STIR FRY	1
5	290-0590	ARTP-PB - CENTER GRATE - STOCK POT	1
6	510-1240	ELECTRICAL ASSEMBLY	1
7	510-1490	ARTP-PB - FIREBOX ASSEMBLY.	1
8	510-1491	ARTP-SB2-MANIFOLD ASSEMBLY.	1
9	510-1494	ARTP-PB - FRONT PANEL.	1
10	510-1496	COVER ASSEMBLY	1





PROJECT TITLE: ARTP-PB PART MANUAL

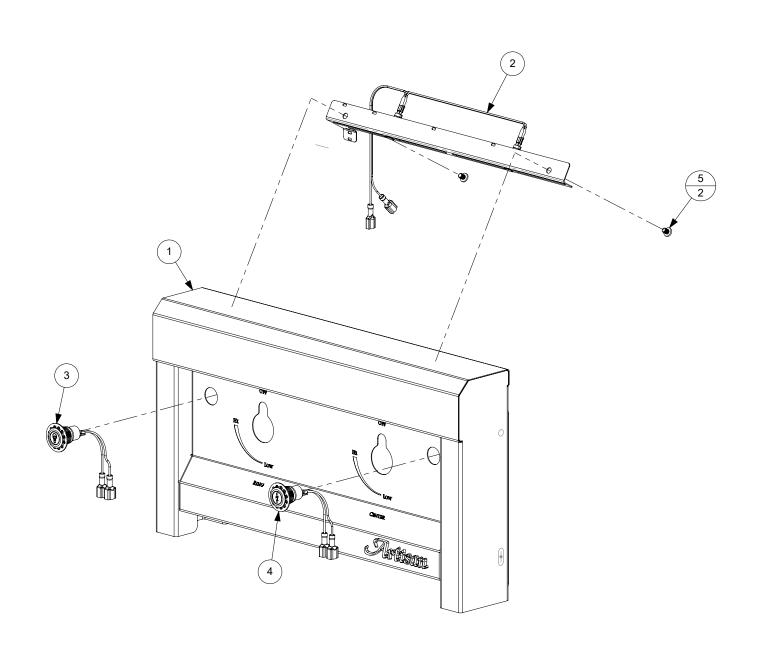
DRAWING TITLE:

DRAWING NO.:

500-0266 M1

Artisan Power burner Cooking system

BILL OF MATERIAL			
NO.	PART#	DESCRIPTION	QTY
5	200-0082	10-32 X 1/4 - PAN HEAD - PHILIPS SCREW	2
4	210-0583	SWITCH - IGNITION - MOMENTARY [ON]/OFF	1
3	210-0584	SWITCH - LIGHT - LATCHING [ON/OFF]	1
1	510-1492	ARTP-PB - FRONT PANEL. WLDMTS.	1
2	510-1493	ARTP-PB - LIGHT ASSEMBLY	1
			•



ARTP-PB

PROJECT TITLE:

LAST SAVED: 7/18/2022 6:55:48 AM

DRAWING TITLE:

DRAWING NO.:

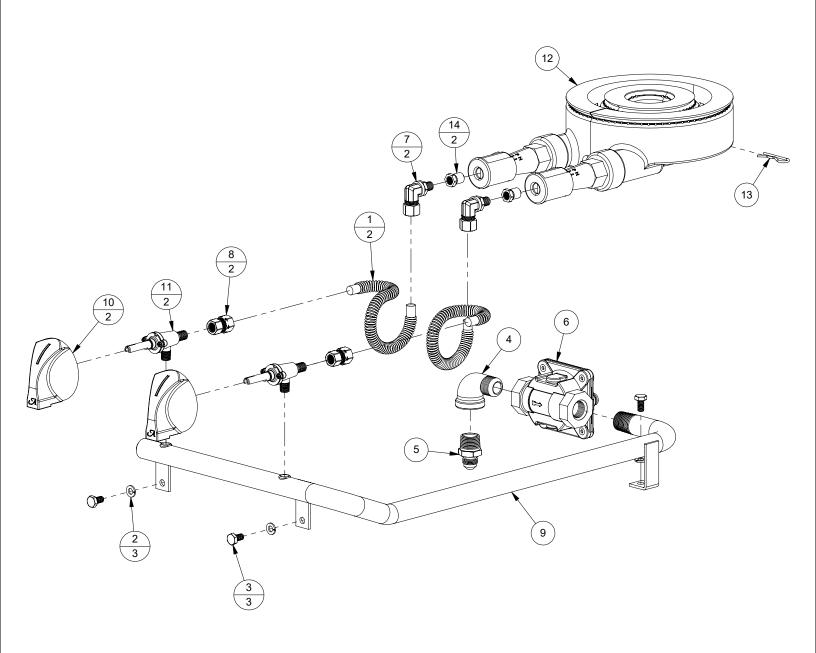
510-1494 M1

ARTP-PB - FRONT PANEL. SHEET 1 OF 1 **BILL OF MATERIAL** NO. PART# **DESCRIPTION** QTY 100-0917 3/8" Ø X 8" FLEX GAS LINE 2 2 200-0087 WASHER, 1/4" - SPRING LOCK - SS 3 3 200-0089 BOLT - HEX HEAD 1/4-20 x 1/2" L 3 ELBOW 90°- CAST IRON - 1/2" FPT x 1/2" MPT 4 200-0274 1 5 220-0275 NIPPLE - 1/2" MPT X 3/8" OD FL 1 REGULATOR GAS - MAXITROL RV48CL440002 6 220-0280 1 7 ELBOW 3/8-27 UNS x 3/8" COMP 2 220-0293 8 220-0438 COUPLING 1/8-27 NPTF X 3/8" Ø COMPRESSION 2 220-0530 ARTP-PB MANIFOLD 9 1 10 290-0030 GAS KNOB WITH "A" LOGO 2 11 290-0320 GAS VALVE - 1/8-27 MPT X 1/8-27 NPTS 2 12 290-0591 POWER BURNER 13 SEE NOTE 18-8 SS HAIRPIN COTTER PIN 14 **GAS ORIFICE** 2 SEE NOTE

EACH IS BENT FOR LEFT AND RIGHT SIDE.

INCLUDED WITH PART NUMBER (12)

	PART NUMBER (GA)	
FUEL	CENTER	PERIMETER
NG	220-0436 (47)	220-0370 (35)
LG	220-0471 (56)	220-0290 (52)



Artisan™
SUPERIOR EQUIPMENT SOLUTIONS 1085 BIXBY DRIVE CITY OF INDUSTRY, CA. 91745

THE INFORMATION CONTAINED IN THIS DRAWING IS THE SOLE PROPERTY OF SUPERIOR EQUIPMENT SOLUTIONS INC. ANY REPRODUCTION IN PART OR AS A WHOLE WITHOUT WRITTEN PERMISSION FROM SUPERIOR EQUIPMENT SOLUTIONS, INC. IS PROHIBITED.

DRAWN BY: Ethan M

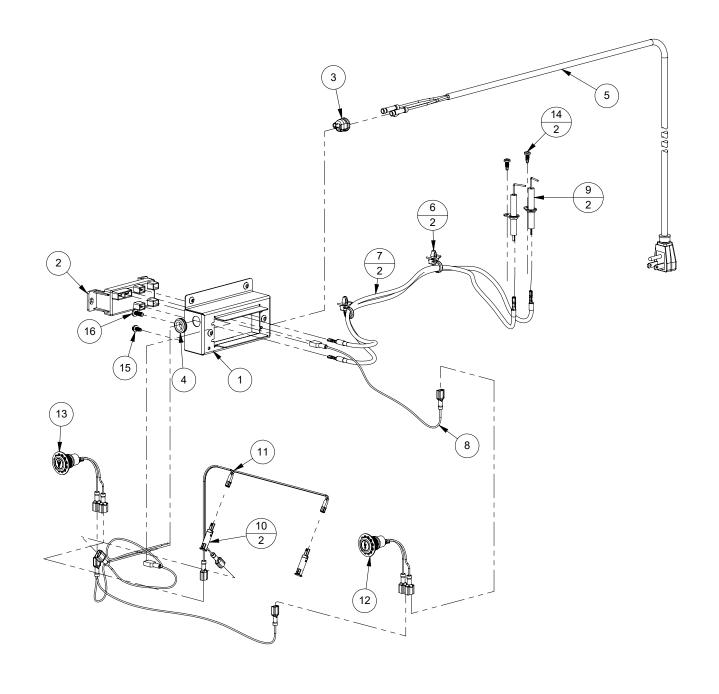
LAST SAVED: 7/18/2022 11:33:18 AM

PROJECT TITLE: **ARTP-PB** DRAWING TITLE: DRAWING NO.:

510-1491 M1

ARTP-SB2-MANIFOLD ASSEMBLY.

BILL OF MATERIAL			
NO.	PART#	DESCRIPTION	QTY
1	100-3082	J-BOX	1
2	210-0464	IGNITER MODULE (2 POINTS)	1
3	200-0009	STRESS RELIEF BUSHING	1
4	200-0004	GROMMET 9/16" OD, 1/16" MAT'L, 7/16" ID	1
5	210-0499	CABLE 115/120V 10A 18/3 SJTOW - 96"- 90° PLUG NEMA 5-15	1
6	210-0258	CABLE TIE - T&B L-5-50PM-9	2
7	210-0789	IGNITION WIRE - 1/8" FEMALE SPADE CONNECTOR	2
8	210-0790	ARTP-PB WIRING KIT	1
9	210-0498	ELECTRODE "L" SHAPED - AGVPC RING BURNER	2
10	210-0624	LIGHT - BLUE LED - 8mm Ø - 110 VAC	2
11	210-0788	LED - FRONT PANEL HARNESS FOR ARTP-PB	1
12	210-0583	SWITCH - IGNITION - MOMENTARY [ON]/OFF	1
13	210-0584	SWITCH - LIGHT - LATCHING [ON/OFF]	1
14	200-0111	SCREW 8-18 X ½ - SELF TAP - 410 SS	2
15	200-0320	SCREW 8-32 X 3/4 - GROUNDING SCREW	1
16	200-0267	SCREW 10-32 X 1/2 - PAN HEAD - PHILLIPS	2





DRAWN BY: Ethan M		
LAST SAVED: 7/18/2022 9:44:07 AM		

PROJECT TITLE:
ARTP-PB

DRAWING TITLE:	
EL EOTDIO AL	

DRAWING NO.:

510-1240 M1

SHEET 1 OF 1