ALF-PZA WITH BIA UNIT

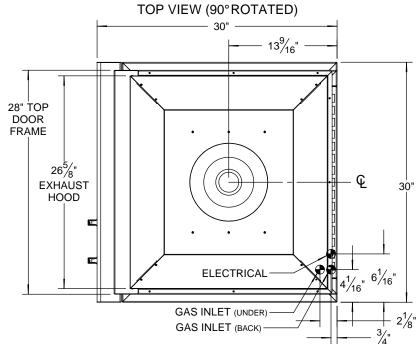
AB-30 ACCESS DOOR (OPTIONAL SEE PAGE 2)

For additional information, please refer to the ALF-PZA Care and Use manual.

Both locations are shown here as an aid in design only.

required by a custom installation and finish.

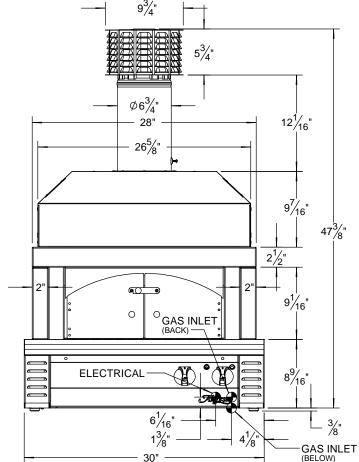
Due to the unique design of the  $\mathcal{Alfresco^{TM}}$  Pizza Oven, the unit can be piped from behind or below as it might be



**PROFILE VIEW** VENT CAP 6"Ø TYPE B (INCLUDED) **DOUBLE** WALLED TYPE-B **GAS VENT** 6"Ø x 12" L (INCLUDED)  $12\frac{5}{16}$ " ALF-PZA WITH BUIT-IN CONFIGURATION 13\\(^{9}\)/16" 24 1/16" 12" 1\frac{3}{16}" 29 16" 91/16" **ELECTRICAL &** GAS INLET (BACK) 17 1/16" GAS INLET / 16 3/4" 2<sup>1</sup>/<sub>8</sub>" 31/16" 30"

ALF-PZA AND "BIA" TYPICAL UNIT INSTALLED WITH A FULL FASCIA BRICK WALL DESIGN

FRONT VIEW



SUPERIOR EQUIPMENT SOLUTIONS 7039 EAST SLAUSON AVENUE

THE INFORMATION CONTAINED IN THIS DRAWING IS THIS SOLE PROPERTY OF SUPERIOR EQUIPMENT SOLUTION: INC. ANY REPRODUCTION IN PART OR AS A WHOLE WITHOUT WRITTEN PERMISSION FROM SUPERIOF EQUIPMENT SOLUTIONS. INC. IS PROHIBITED.

DRAWN BY: ADRIAN CRISCI CREATED: 5/17/2013 10:28:15 AM PROJECT TITLE:

ALF-PZA-BIA

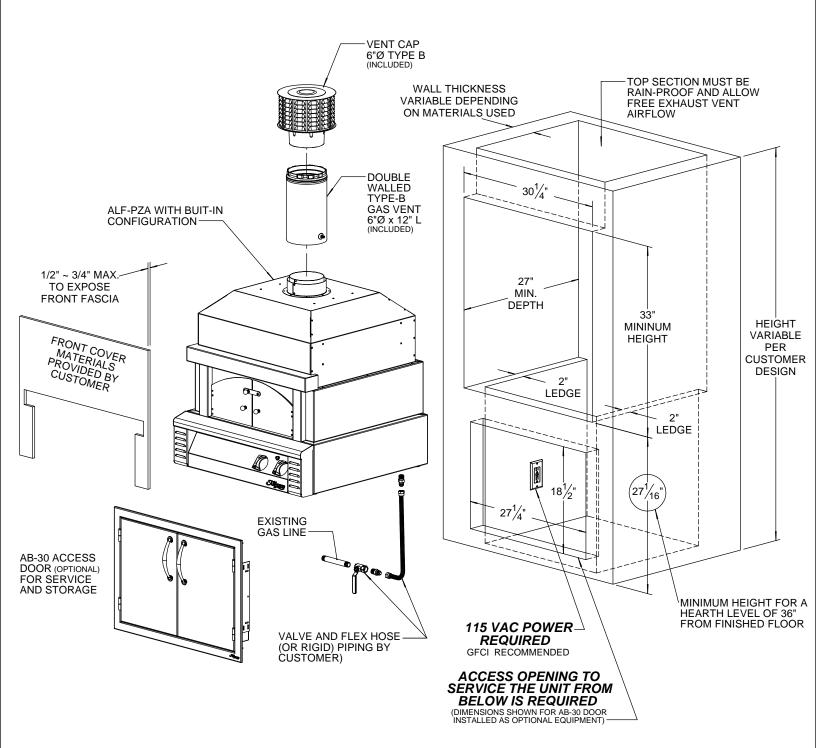
DRAWING NO.: **ALF-PZA-BIA SPEC SHEET**SHEET 1 OF 2

DRAWING TITLE:

**ALF-PZA-BIA BUILT-IN UNIT - INSTALLATION GUIDELINES** 

When installing the  $\mathcal{Alfres}co^{\mathsf{TM}}$  Pizza Oven as a built-in unit, careful consideration to the materials used must be made. As a general rule, the materials and construction methods should be the same as the requirements for an outdoor fireplace while maintaining all local building codes.

Dimensions shown below are shown as reference to aid in the design and planning only.



## **SPECIFICATIONS:**

BTUH = 35,600FUEL NG @ 5 W.C. / LP @ 10 W.C. ELECTRICAL POWER: 115 VAC / 0.3 A / 60 Hz. GAS CONNECTION = 1/2" NPT (NG) OR 3/8" ODF (LP)



THE INFORMATION CONTAINED IN THIS DRAWING IS THE SOLE PROPERTY OF SUPERIOR EQUIPMENT SOLUTIONS INC. ANY REPRODUCTION IN PART OR AS A WHOLE WITHOUT WRITTEN PERMISSION FROM SUPERIOR EQUIPMENT SOLUTIONS, INC. IS PROHIBITED. **DRAWN BY: ADRIAN CRISCI** 

PROJECT TITLE: **ALF-PZA-BIA**  DRAWING NO.: **ALF-PZA-BIA SPEC SHEET** SHEET 2 OF 2

DRAWING TITLE:

**ALF-PZA-BIA BUILT-IN UNIT - INSTALLATION GUIDELINES**